



## Growing Lavender

- · Healthy Plants Need:
  - Blazing sunlight for 6-8 hours a day—minimum!
  - Well drained soil (More lavender dies from wet roots than any other cause.)
  - Recommended Alkaline Soil PH between 6.7 and 7.3
  - Only apply lime if you want to raise the PH to 6.5
  - Fertilizer requirements are moderate to low
- Small pebbles, grit can help break up heavy, clay soil
  New plants / first year plants need regular watering
- New plants / hist year plants need
- Often planted on a hill or slope
- Plant in Spring after danger of frost or in the Fall 4-6 weeks before frost
- Good News! Deer don't like lavender!
  - www.mtairylavender.com

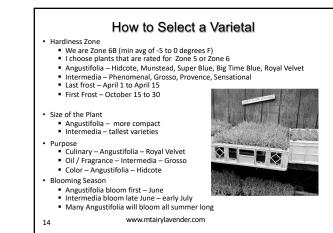
15

15

## Spacing & Weed Management

- Plant species & cultivar dependent:
  - Min. 3-4 foot spacing between plants for Lav. X. intermedia
  - Min. 2-3 foot spacing between plants for Lav. X. angustifolia
- Recommended min. for plant centers 5 feet
  - Consider equipment needs Tractors, Harvesters, etc.
  - Agritourism Upick Walkways
- Improper spacing will impact your yields and the health of your plants
- Weed Management
  - Weed Cloth
  - Gravel/Grit/Oyster Shells
  - Cover Crop

www.mtairylavender.com



14

## Soil

- Lavender needs good drainage
  - Dig a hole 2 feet deep & 1 foot diameter
  - Fill with water
  - Allow water to drop 6 inches
  - Good water drops between ¾ and 2 inches an hour
- Take soil samples and have them analyzed for PH nutrients and organic matter
- USLGA recommends Ward Lab WWW.wardlab.com

www.mtairylavender.com




16

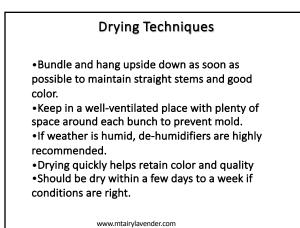
## Watering

- · Water requirements depend on soil, location, weather
- · Can vary year to year
- Generally lavender is drought resistant however first year plants must be watered regularly
- Too much water can cause root rot and other diseases
- Irrigation depends on need, cost, labor, water conservation
- Drip Lines are common, most prefer laying on top of weed cloth

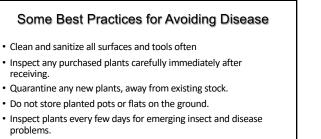
www.mtairylavender.com



19

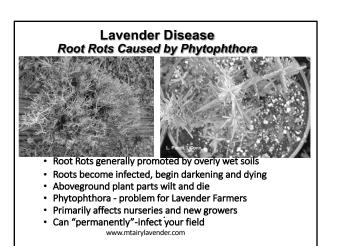


21



- Treat any problems promptly.
- If in doubt Send samples of new plant stock to a diagnostic lab.
- Find your lab at <u>npdn.org</u> National Plant Diagnostics Network

www.mtairylavender.com



When to Harvest

For drying on the stem, cut the stems when the first buds start

For dried buds to use in potpourri, sachets or culinary uses,

For distillation, cut when 75% or more have developed

Lavender buds do not all open at the same time.

harvest when 25%-50% of the buds are blooming

to open.

22

20



